Effect of Benzoylation on Properties of Acid Dyes Derived from H-Acid on Nylon 6. 6

Ishegbe Joyce Eko, K. A. Bello

Department of Textile Science and Technology, Ahmadu Bello University, Zaria

ABSTRACT: Twelve dyes were synthesized by diazotizing six primary aromatic amines, which were subsequently coupled with H-acid(1-napthol-8-amino-3,6-disulphonic acid). Each of these amines wasalso diazotized and coupled with abenzoylated H-acid. The colours obtained were mainly pink, red and orange. The various dyes synthesized were applied onto a Nylon 6.6. The molecular weights of the dyes, as well as their molar extinction coefficients were calculated and their solubility in water was determined. Their maximum absorption wavelength was measured in water. The fastness properties of the dyes were also investigated. They had good fastness properties. Benzoylated acid dyes give brighter shades and high wet fastness properties on nylon 6.6, due to their high molecular weight. They also have good exhaustion properties.

Key words: Acid dye, Diazotization, Benzoylation, Exhaustion and Extinction coefficient.

I. Introduction

Acid dyes are water soluble anionic dyes and are applied primarily to fibres such as wool, silk, and nylon, all of which contain basic groups. Although, some acid dyes stain cellulose fibre considerably, none are sufficiently substantive to be of commercial value for colouring cellulosic material [1].

Chemically, the acid dyes consist of azo(including metal-complex azo)compound. The colour range is very bright, although the metal complex types are relatively dull. They are directly substantive to wool, silk, nylon from neutral or acid dye baths. The dyes have good migrating properties but low wet fastness. The ability of acid dyes to give level dyeing on nylon material is influenced not only by the factors common to all dye-fibre combination but, in particular, by physical and chemical variations in the fibre.[2]

The problem of achieving level dyeing, free from 'barriness' on continuous filament materials is still considerable. Further problems which may be encountered include relatively poor build up and incompatibility in mixtures, arising from low saturation values and differences in anion affinity. [3]

The nylon fibres are long –chain polymers with reoccurring amide (-CONH-) groups as an integral part of the main chain [1]. The amineend – groups are the functional sites in nylon for the adsorption of anionic dyes [3, 4].

General information

II. Materials and Methods

All the chemicals used in the synthesis of the dyes were of analytical grade and were used without further purification. Melting points were determined by the open capillary method. The Visible absorption spectra were measured using a Milton Roy spectrophotometer 21D.

III. Synthesis of Dyes

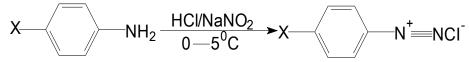
The process simply involves diazotisation and coupling. The procedure for diazotisation varies with basicity of the aromatic amine used before the coupling[3]. The six primary aromatic amines used were 4-amino benzoic acid (I_1), sulphanilic acid (I_2), aniline (I_3), para-anisidine(I_4), 4-chloroaniline (I_5) and 4-nitroaniline(I_6).

Diazotisation of aniline, p- anisidine and 4 - aminobenzoic acid:

The amines (0.0365mol, 0.4g aniline) and (0.00365mol, 0.5g p-anisidine and 4- aminobenzoinc acid) were respectively dissolved in concentrated HCl (0.09125moles, 3.33ml)and cooled to 0.5° C in an ice bath equipped with a magnetic stirrer. Sodium nitrite (0.7g, 0.00673 moles) dissolve in 10ml of distilled water was added drop wisely over a period of 30 minutes while stirring for another 45 minutes. Urea (0.5g) was then added to the mixture and stirring was continued for another 10 minutes to achieve complete diazotization.

Diazotization of p-chloro aniline, sulphanilic acid and p- nitro aniline:

The amine (0.0365 mol, 0.5g) was dissolve in hot concentrated HCl (0.09125 moles, 3.33 ml) and cooled very rapidly to 0.5° C in an ice bath equipped with a magnetic stirrer by addition of ice to obtain a fine suspension of the amine-hydrochloride. Sodium nitrite (0.7g) dissolve in 10ml of distilled water was added drop wisely over a period of 30 minutes while stirring for another 45 minutes. Urea (0.5g) was then added to the mixture and stirring was continued for another 10 minutes to achieve complete diazotization.

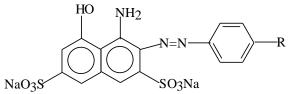


 $X = COOH, SO_3H, H, OCH_3, Cl, NO_2$

Scheme showing diazotisation of primary aromatic amine

Synthesis of dyes I_1 - I_6 : Coupling of the diazotised amines to H-acid(1-napthol-8- amino-3, 6-disulphonic acid).

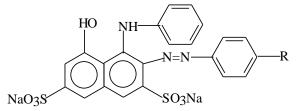
0.05 moles(14.8g) of H-acid was dissolved in 50cm3of distilled water containing 0.5g of sodium hydroxide (NaOH) and 5.0g of sodium carbonate(Na₂CO₃) in 250ml beaker. The prepared solution of H-acid was coupled with diazotised solution of the various amines(immersed in an ice bath) drop wisely over a period of 30minutes and the temperature maintained at 0-5°C. Stirring was then continued for another 60 minutes. The resultant dye produced was filtered and dried at 50 °C in an electric/drying oven. The resultant dye yieldwas determined by weighing on a weighing balance.



General structure of dyes derived from H-acid.

Synthesis of dyes II_1 - II_6 : Coupling with n-benzoyl H-acid (n-benzoyl-1-napthol-8- amino-3, 6-disulphonic acid).

The process is the same as described in (B) above except that the various diazotised amines were coupled to benzoylated H-acid which was used as the coupling component.



General structure of dyes derived from benzoylated H-acid

Dyeing and fastness properties measurement

The dyes synthesised were applied on Nylon 6.6 fabric using the 'dye master machine' to ensure efficient stirring in an unsealed tube. 1% stock solution of each dye was prepared by dissolving 1g of dye sample in 100ml of distilled water. The volume of dye required was 1ml to give 2% depth of shade on weight of fabric. This was done at a pH of 2-3 and a dye bath liquor ratio of 50: 1. The percentage exhaustionwas determined by the usual method [4],wash fastness properties were determined by the standard (I. S. O. 3) procedure[6] and [7]. The results are summarized in Table 3.

Synthesis of dyes

IV. Results and discussion

Six dyes were obtained using H-acid as coupling component (I), while six dyes were also obtained using N-Benzoyl H-acid as coupling component (II). The different dyes synthesised possess distinct characteristics. The structures of the dyes synthesised are planar thus, can lie flat against the polymermolecules. Their planarity accounts for their good substantivity for hydrophobic fibres. They are also soluble in water due to the presence of solubilising groups [8].

Table 1: Physical characteristics of the dyes							
Dyes	Molar mass(gmol ⁻¹)	Solubility in water	%yield	Colour of dyed material			
I_1	468	soluble	91.2	Purple			
I_2	504	soluble	71.3	Pink			
I ₃	424	sparingly soluble	85.3	Orange			
I_4	438	soluble	62.0	Pink			
I_5	458.5	soluble	89.0	Purple			
I_6	469	soluble	83.0	Purple			
II_1	572	soluble	92.4	Red			
II_2	608	soluble	98.0	Red			
II_3	528	soluble	85.0	Pink			
II_4	544	soluble	82.0	Purple			
II_5	562.8	soluble	89.0	Red			
II_6	573	soluble	83.0	Red			

Effect of Benzoylation on Properties of Acid Dyes Derived from H-Acid on Nylon 6. 6

In Table 1, the dyes were found to be soluble in water. This is because acid dyes are water soluble anionic dyes which possess one or two solubilizing or hydrophobic groups[1]. The dyes also have high molar extinction coefficient of above values of 10,000 which is a characteristics of a good dye [9].

The UV/visible spectra of the synthesised dyes in distilled water were determined as shown in Table 2. The dyesobtained using N-Benzoyl H-acid (II) give higher maximum wavelength in the same solvent, higher molar extinction coefficient, and greater bathochromic shift when compared with the dyes from H-acid. However, the benzoylateddyes (II₃,II₄, II₅) are hypsochromic because of the reduction in electron donating strength of the dyes, as free amino acids group in the dye has been substituted with benzoyl group. The reasons for the differences in the behaviour of the electron withdrawing groups are that dyes derived from H-acid can exist either in hydrazone form or in the azo form. For the hydrazone form, the diazo component is the donor part while it is the acceptor part for the azo form. Hydroxyazo types are charge transfer(CT) chromophores, and the influence of substitutions on the light absorption is of importance.

Table 2: Spectroscopic properties of the Dyes

Dye	λ_{max} (nm)	Absorbance	Conc.(mol/dm ³)	Extinction coefficient (dm ³ mor ¹ cnr ¹)
I_1	506	1.356	2.14 x 10 ⁻⁴	63365
I_2	526	1.335	1.98 x 10 ⁻⁴	67424
I_3	544	1.229	2.36×10^{-4}	52076
I_4	646	1.189	2.28 x 10 ⁻⁴	52149
I_5	628	1.159	2.18 x 10 ⁻⁴	53165
I_6	514	1.297	2.13 x 10 ⁻⁴	60892
II_1	568	1.252	1.18 x 10 ⁻⁴	106101
II_2	640	1.318	1.16 x 10 ⁻⁴	113620
II_3	496	1.317	1.89 x 10 ⁻⁴	69683
II_4	606	1.341	1.84 x 10 ⁻⁴	72880
II_5	594	1.114	1.78 x 10 ⁻⁴	62584
II_6	572	1.382	1.75 x 10 ⁻⁴	78971

Effect of pH on dye exhaustion

Figure 1 gives the percentage exhaustion of dye on nylon6.6 fabric.Dye I_1 gave a high percentage exhaustion of 83% at pH of between 2-3, as the pH increases to 8, the percentage exhaustion drops. This is because, acid dyes absorbed better at lower pH range.In an acid bath, ionization of the carboxylic acid is depressed leaving anet positive charge on the fibre. The positive charges are neutralized initially by the moving acid anions which are then gradually displaced by the large and hence more slowly diffusely dye anions. However, as the pH of the dye liquor falls below 3-4(when excess dye is present), the amount of dye uptake by the nylon begins to increase again and no saturation value is approached [3]. This phenomenon is attributed to protonation of the amide (-CONH-) groups in the main chain of the polymer and consequent adsorption of the acid dye anions [9].

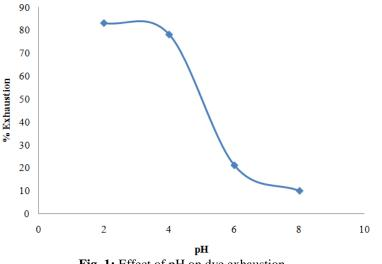
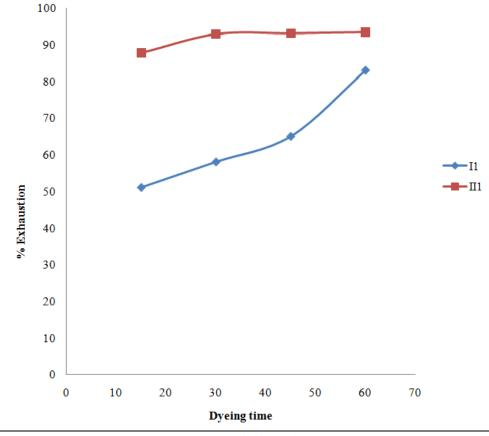


Fig. 1: Effect of pH on dye exhaustion

Effect of time on dye exhaustion

Subsequent dyeingwas carried out at pH of 2-3, while the time was varied at 15minutes,30minutes,45minutes and 1 hour respectively. Results show that the higher the time, the higher the rate of dye absorption and subsequently the deeper the shade. Almost all the dyes gave high exhaustion at higher temperature. This may be due to the fact that,initially the dye is absorbed on the surface of the fabric and with longer time it slowly diffuses into the fibre to give level dyeing. Thus,the longer the dyeing time the better the dye diffusion and consequently the higher the percentage exhaustion. The high percentage exhaustion with increased in dyeing time in the above listed dyes may be due to the fibres [5].Dyes derived from N-Benzoyl H-acid (II) gave better exhaustion than corresponding dye from H-acid (I). The values are attributed to the increase in kinetic energy of the dye molecules at high temperature. Also, as the temperature increases, the nylon fibres swells thereby increasing the accessibility of the originally more difficult to penetrate crystalline region.



www.ijeijournal.com

Fig. 2: Effect of dyeing time on exhaustion Table 3: Wash fastness rating of the dyes on nylon 6.6						
Dyes	Change in colour	Staining on white				
I ₁	4	4				
I_2	4	3-4				
I_3	3	2-3				
I_4	4	4-5				
I ₅	4	4-5				
I ₆	4	4-5				
II_1	4	3-4				
II_2	4	4-5				
II_3	4	4-5				
II_4	4	4-5				
II ₅	4	4-5				
II_6	4	4				

From Table 3, it is discovered that, dyes derived from N-Benzoyl H-acid showed the highest wash fastness where five out of six have ratings of 4-5 and little staining on the undyed fabric. This is most likely due to the additional benzene ring on the coupling component that may increase the planarity of the dyes and thus surface area of possible contact of the dye molecules themselves and the fibre.

V. Conclusion

The results of the study showed that acid dyes gave a comparatively varying absorption wavelength, as a result of the effect of the different substituents groups. This also led to the varying fastness properties on the fabric. Bathochromic colours were observed by increasing the conjugation of the coupler ring. The dyes provided a wide range of deep and bright shades on nylon, although dyes from N-Benzoyl H-acid gave brighter shades and colour. These dyes have good exhaustion properties and level dyeing. Their synthesis is generally convenient, economical and environmentally friendly.

References

- [1] Abrahart, E. N. (1997). Dyes and their intermediates, Edward Arnold Ltd, London. Pp. 18, 27,73-77
- Perkins S.W, (1996), Textile colouration and finishing, Carolina Academic Press, Durham, North Carolina. Pp 102, 112 129, 122 126
- [3] Bird C.L and Boston W.S, (1975). The theory of coloration of textile dyers company publication, England. Pp 147-149, 267
- [4] K. J. Sakoma (2011). Synthesis of Azo dyes derived from pyridine as coupling components and their application on nylon and polyester fabrics. M.Sc thesis, Ahmadu Bello University, Zaria.
- [5] Aleem, A and Ahmed M. A. (2005), Effect of temperature and time on the dyeing and spectroscopic properties of direct blue dye. Pp 1-4
- [6] H. R. Maradiya and V. S. Pattel (2002), Thiopene based monoazo disperse dyes for polyester fabric, Journal of the Serbian Society, 67(1) 17-25
- [7] Nunn, D. M. (1979). The dyeing of synthetic polymer and acetate fibres. (Bradford Dyers Co. Publication Trust). Pp 243 256.
- [8] Nkeonye, P. O. (1993), Introductory Textiles, Ahmadu Bello University Press, Zaria. Pp 51-54, 108 109
- [9] Trotman E. R (1984), Dyeing and chemical technology of textile fibres. 6thEdition, Wiley Interscience Publication, London. Pp 24-40
- [10] Venkataraman K. (1970). The chemistry of synthetic dyes. Vol III. Academic Press. London. Pp 373 383
- [11] March, J. (1992). Advance organic chemistry. (8th edition). J. Wiley and sons. New York. Pp 23-48
- [12] Colour Index (1999), Vol. 2, 4.3rd Ed. Bradford SDC.
- [13] Doree, C. (1947). The methods of cellulose chemistry. Chapman & Hall, London. Pp 12.
- [14] J. Shore Ed. (1990). Colorants and Auxillaries. Vol 1,Bradford SDC.Pp9 24
- [15] Kirk Othmer, (1965), Dyes and their intermediates. (2nd Edition) In; Encyclopedia of Chemical Technology. Vol 7, Wiley Inter science Publishers. N.Y, pp. 34-65
- [16] Reichardt C. and Welton, T. (2010). Solvents and solvents effect in organic chemistry. 2nd Rev and Enl. Ed. Weinham; VCH. Pp 360
- [17] Rys P and Zollinger H. (1972). Fundamentals of the chemistry and application of dyes. Wiley Interscience, London, Pp 84
- [18] S.D.C (1991). Standard methods for the determination of the colour fastness of textiles and leather. 5th Edition. Bradford
- [19] Szadowski J, Niewiadomski Z, Wojciechowski K. (2001), Dyes & Pigments; 50: 87.
- [20] Venkataraman K. (1972). The chemistry of synthetic dyes. Vol VI. Academic Press. London. Pp 287 291
- [21] Watson E. R. (1918). Colour in relation to chemical constitution. Longmans green, London. Pp 89