Analysis of Secret Sharing & Review on Extended Visual **Cryptography Scheme**

Ch. Priyanka, Prof. Thaduri VenkataRamana, T. Somashekar

secret image into shares distributed to participants. The secret image can be recovered simply by stacking the shares together without any complex computation involved. An extended visual cryptography scheme (EVCS) is a kind of VCS which consists of meaningful shares (compared to the random shares of traditional VCS. In this paper, a color visual cryptography scheme producing meaningful shares is proposed. These meaningful shares will not arouse the attention of hackers. The proposed scheme utilizes the halftone technique, cover coding table and secret coding table to generate two meaningful shares show that the proposed embedded EVCS has competitive visual quality compared with many of the well-known EVCSs in the . Comparative analysis have demonstrated that the new scheme is perfectly applicable and achieves a high security level.

Keywords:-Secret Sharing Extended Embedded system, visual cryptography, Halftone Coloring.

INTRODUCTION

The idea of traditional secret sharing scheme that was invented by Shamir [1] and Blakley [2] independently, here is an example to illustrate the idea. Assume that a bank has a vault that must be opened by a secret key. The bank employs three senior tellers, but the bank does not want to trust any of them individually. Hence, they would like to design a system such that any two of the three senior tellers can open the vault together. This problem can be viewed as a (2,3) secret sharing scheme.

In general, a (k, n) secret sharing scheme is a method to share a secret K among n participants such that the following conditions hold:

- Any k participants together can compute K.
- Any t participants, t < k, gain no information about K.

Here is an example of a (2,2) secret sharing scheme. Assume that the secret K is a binary sequence of length m, i.e. $K = (k_1, k_2, \dots, k_m)$. The two shares, s_1 and s_2 can be constructed as follow. The first share is chosen to be a random binary sequence of length m, say $S_1 = (S_{11}, S_{12}, \dots, S_{1m})$. Then, we can compute the second share by doing "exclusive-

or" on K and S_1 .

 $s_{2i} = k_i \oplus s_{1i}$, $i = 1, \cdots, m$ (1)

For example, assume that m = 2, k = (0,1). Then the two shares can be constructed as follow:

- , then $s_2 = s_1 \oplus K = (0,1)$. $s_1 = (0,0)$
- $s_1 = (0,1)$, then $s_2 = s_1 \oplus K = (0,0)$.
- $$\begin{split} s_1 &= (1,0) \qquad \text{, then } s_2 &= s_1 \oplus K = (1,1) \,. \\ s_1 &= (1,1) \qquad \text{, then } s_2 &= s_1 \oplus K = (1,0) \,. \end{split}$$

However, looking only at one share, say S_1 , any four values of K are possible. In other words, it gains no information about K if another

share S_2 is unknown.

Associated secret sharing problem and its physical properties such as contrast pixel expansion and color were extensivelystudied by researchers worldwide. For example, Naor etal. [3] and Blundoet al. showed constructions of thresholdVCS with perfect reconstruction of the black pixels. Atenieseetal. [4] gave constructions of VCS for the general access structure.Krishna et al., Luoet al., Houet al., and Liu et al. considered color VCSs. Shyuet al. proposed a scheme whichcan share multiple secret images [5]. Furthermore, Eisenet al. proposed a construction of threshold VCS for specified whitenesslevels of the recovered pixels [6]. The term of extended visual cryptography scheme (EVCS) was first introduced by Naor et al. in [3], where a simple example of (2,2)-EVCS was presented. In this paper, when werefer to a corresponding VCS of an EVCS, we mean a traditional VCS that have the same access structure with the EVCS. Generally, an EVCS takes a secret image and original shareimages as inputs, and outputs shares that satisfy the followingthree conditions: 1) any qualified subset of shares can recover the secret image; 2) any forbidden subset of shares cannot obtainany information of the secret image other than the size of the secret image; 3) all the shares are meaningful images. EVCS can also be treated as a

technique of steganography. One scenario of the applications of EVCS is to avoid the custominspections, because the shares of EVCS are meaningful images, hence there are fewer chances for the shares to be suspected and detected.

SECTION

2.1. Related Work On Visual Secret:

Naor and Shamir [3] proposed a visual secret sharing scheme (VSSS) that uses human visual system to decrypt the secret image without performing any cryptographic computation. The difference between a VSSS and a traditional secret sharing scheme is in how the secret is decrypted. Usually, the traditional secret sharing scheme requires computation over a finite field. In a VSSS, however, the computation is simply performed by the human visual system of the users.

It is important to realize that the construction of a secure VSSS is difficult. Suppose that a particular pixel P on a share S_i is black. Whenever

a set of shares (including S_i) is stacked together, the result must be black. It means that in the secret image, the pixel P must be black. In other words, we gain "some" information about the secret image be examining one of the shares, and the security condition does not allow this. Naor and Shamir [3] proposed a VSSS that solved this problem by splitting each original pixel into m sub-pixels. In this section, we will introduce this idea and explain how to decrypt "visually".

In general, a VSSS assumes that the secret is a collection of black and white pixels, or a binary image, and each pixel is encrypted separately. Each original pixel encrypts into *n* shares, and each share is a collection of *m* black and white sub-pixels, which are printed near to each other such that human visual system averages their individual black/white contribution. The VSSS can be described by an $n \times m$ Boolean matrix

M where M[i, j] = 1 iff the *j*-thsub-pixel in the *i*-th shares is black, and M[i, j] = 0 iff the *j*-thsub-pixel in the *i*-th shares is white.

To decrypt the secret image, we simply xerox t shares onto transparencies, and then stacking them together with perfect alignment. We can see a stacked version share V whose black subpixels are represented by the Boolean "or" of row s_1, s_2, \dots, s_r in M.

$$V = s_1 + s_2 + \dots + s_t$$
 (2)

The gray level of this stacked share V is proportional to the Hamming weight H(V) of V. This gray level is interpreted by the visual system of the users as black if $H(V) \ge d$ and as white if $H(V) \le d - \alpha m$ for some fixed threshold $1 \le d \le m$ and relative difference $\alpha > 0$.

Here is a (2,2) example to illustrate the idea. A (2,2) VSSS can be described by the following 2×2 Boolean matrices.

$$\boldsymbol{M}_{0} = \begin{bmatrix} 1 & 0 \\ 1 & 0 \end{bmatrix}, \boldsymbol{M}_{1} = \begin{bmatrix} 1 & 0 \\ 0 & 1 \end{bmatrix}.$$

In this example, a particular pixel P in the secret image is split into two subpixels, i.e. m = 2, in each of the two shares. If the given pixel P is white, we use M_0 to encrypt the pixel by setting the first row to s_1 and setting the second row to s_2 , $s_1 = (1,0)$, $s_2 = (1,0)$. The Hammingweight of the stacked version share V is H(V) = 1, where $V = s_1 + s_2 = (1,0)$. If the given pixel P is black, we use M_1 to encrypt the pixel, and the Hamming weight is H(V) = 2, where $V = s_1 + s_2 = (1,1)$. In this example, the fixed threshold d = 1, and the relative difference $\alpha = 0.5$, by stacking s_1 and s_2 together, a pixel P is interpreted by the visual system of the users as white if the Hamming weight H(V) = 1 and as black if H(V) = 2.

By permuting the columns of M_0 and M_1 , we obtain two collections of 2×2 Boolean matrices.

$$C_0 = \left\{ \begin{bmatrix} 1 & 0 \\ 1 & 0 \end{bmatrix}, \begin{bmatrix} 0 & 1 \\ 0 & 1 \end{bmatrix} \right\}, \quad C_1 = \left\{ \begin{bmatrix} 1 & 0 \\ 0 & 1 \end{bmatrix}, \begin{bmatrix} 0 & 1 \\ 1 & 0 \end{bmatrix} \right\}$$

To share a white pixel, we randomly choose one of the matrices in C_0 , and to share a

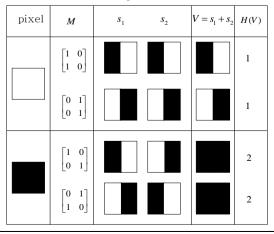



Figure 1 Encrypting algorithm of a (2,2) VSSS

Black pixel, we randomly choose one of the matrices in C_1 . Figure 1 illustrates the scheme byspecifying the algorithm for encrypting one pixel.

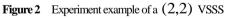
Note that permuting the column of M_0 and M_1 does not change the Hamming weight of the matrix. However, this procedure is required in order to satisfy the security condition.

In the discussion above, we introduce the algorithm for encrypting one pixel. This algorithm is to be applied for every pixel in the secret image to construct the two shares. Figure 2 is an experiment example of a (2,2) VSSS.





(d) decrypted image $V = s_1 + s_2$



We can extend this algorithm to a (k, n) VSSS as below:

- Design M_0 and M_1 .
- Construct C_0 and C_1 .

• To share a white pixel, we randomly choose one of the matrices in C_0 , and to share a black pixel, we randomly choose one of the matrices in C_1 .

The scheme is valid if the following three conditions are satisfied:

- For any M in C_0 , the "or" stacked version share V of any k of the n rows satisfies $H(V) \le d \alpha m$.
- For any M in C_1 , the "or" stacked version share V of any k of the n rows satisfies $H(V) \ge d$.
- For t < k, the "or" stacked version share V of any t of the n rows is a function of t, i.e. H(V) = f(t), regardless of

whether the matrix were taken from C_0 or C_1 . In other words, it gains no information about the secret image by examining less than k shares.

In this stage, we already introduce the VSSS idea of Naor and Shamir. The problem is, however, how to design M_0 and M_1 . In the next section, we introduce the design method of a general (k, k) VSSS, i.e. the design method of M_0 and M_1 . A more general (k, n) VSSS can be extend from a (k, k) solution.

SECTION

3. Visual Cryptography on other applications -3.1. Halftone Grav scale & Color Visual Cryptography:

Digital half toning has been extensively used in printing applications where it has been proved to be very effective, for visual cryptography use of digital half toning is for the purpose of converting the gray scale image into a monochrome image. Once we have a binary image then the original visual cryptography techniques can be applied. For color images, there are two alternatives for applying digital half toning. One is to split the colorimage into channels of cyan, magenta and yellow. Then each channel is treated as a gray scale imageto which half toning and visual cryptography are applied independently. After the monochrome sharesare generated for each channel, channels are combined separately to create the color shares. The alternative approach would be to directly apply color half toning, then perform the separation into color channels followed by the application of visual cryptography to each channel independently. Actually, these two approaches lead to the same results finally. There are many mature half toning techniques. For the second approach, generalized error diffusion described in [13] was used. In practice, we have found that error diffusion usually produces superior quality results compared to the results produced using dithering arrays. Though both of the alternatives have an acceptable performance.

Half toning cryptographic is further divided into following

Color Half toning : standard algorithms can be used for this, one could do the color channel splitting first and then do the gray scale half toning for each channel

$$I \xrightarrow{split \ CMY} [I^C, I^M, I^Y] \xrightarrow{halftoning} [I^C_{hft}, I^M_{hft}, I^Y_{hft}]$$

Or

$$I \xrightarrow{color halftoning} I_{hft} \xrightarrow{split CMY} [I_{hft}^C, I_{hft}^M, I_{hft}^Y]$$

Creation of shares the technique presented in this can be used for this step. Considering the case of (2,2) -VCS the steps are

$$I_{hft}^{C} \xrightarrow{(2,2)-VCS} [S_{0}^{C}, S_{1}^{C}]$$

$$I_{hft}^{M} \xrightarrow{(2,2)-VCS} [S_{0}^{M}, S_{1}^{M}]$$

$$I_{hft}^{Y} \xrightarrow{(2,2)-VCS} [S_{0}^{Y}, S_{1}^{Y}]$$

Subsampling for reconstruction, these operations need to be performed where every block of four pixels is subsampled into one pixel of the final image.

3.2. Visual Cryptography with Perfect Restoration:

Digital half toning techniques results in some downgrading of the original image quality due to its inherently lossy nature and it is not possible to recover the original image from its halftone version. A new encoding method whichallows us to transform gray scale and color images into monochrome ones without loss of any information. Furthermore, we seamlessly incorporate this new encoding scheme into our visual cryptography techniqueso that it can allow perfect recoveryof the secret gray scale or color image. In short, we will refer to thisproposed scheme as PVCS (Perfect Visual Cryptographic Scheme). The novelty of our approach is that it not only allows the secret image to be just seen but allows thesecret image to be reconstructed with perfect quality.

3.3. Color Visual Secret Scheme:

Visual color methods used same technique to decompose the color secret image into three images such as cyan magenta yellow then halftone technique used to translate the three color images into halftone images a color halftone image can be generated.




Figure 3 Color decomposition

Shares Finel	Ū.						
Stare 1		-	-	-	-	-	-
Share 2	-	-	-	-		-	
Stacked image	-	-	-	H			-

Table 2 Secret Coding table.

The color halftone image generation process is shown in figure, halftone image takes eight different colors to display cyan magenta yellow black red green blue and white. This method describe the details for each pixel of the color halftone image following the process must be done 2*2 blocks are builds according to share 1 and four pixels C,M,Y and W are randomly permuted then the number of blocks is calculated for share according to the color ratio of the four pixels with the coding table. For example if one pixel of the color halftone image is green then the pixel color ratio would be 100% 0% and 100% for C,M, and Y [7] respectively. Block in share 1 is the permutation of pixels cyan magenta yellow white then the above information is a produce block of share 2 where the permutation of the pixels is yellow magenta cyan and white. When all pixels are done processed two shares are produced. Each block of the two [8] shares will be composed of C,M, Y and W then the secret image can be readily recognized visually when the two shares are stacked together.

SECTION

4. Problem definition:

Encoding scheme which allows a secret image shares into n participants this kind of process is visual cryptography. Set of participants is able to recover the secret image without any cryptographic knowledge. To share this kind of construction our analysis realized by embedding random shares into meaningful covering shares and we call it embedded color visual cryptography.

4.1 Implementation Work

4.1.1. Interface design using Applet frame work

In this module, we design user interface design using applet frame work. The user interface should be very easy and understandable to every user so that anyone can access using our system. It must be supportable using various GUIs. The user interface also consists of help file. The help file assists on every concepts of the embedded visual cryptography. Help file should clearly depict the details of the project developed in simple language using various screen shoots.

4.1.2. Embedded Visual cryptography Implementation

This module is the core for the project, where we implement the Visual Cryptography. We used half toning process and embedding process algorithm. As a pre-processing step, the original secret image is divided into shares for the gray scale image. These shares are transformed into transparencies. Then embedding process is applied to those shares. Finally the receiver is going to view the original image by stacking those transparencies

4.1.3. Integration

This is the final module, which consists of integration of Embedded Visual cryptography implementation module into interface design using applet viewer. Then we need to test with various images and formation of transparencies. The transparencies should be able to save and load into the user interface.

Algorithms Applied:

Input: The c x d dithering matrix D and a pixel with gray-level g in input image I. **Output**: The halftoned pattern at the position of the pixel For i=0 to c-1 do For j=0 to d-1 to do If g<=Dij then print a black pixel at position (i,j); Else print a white pixel at position (i,j); The half toning process is to map the gray-scale pixels from the original image into patterns with certain percentage of black pixels. The half toned image is a binary image. However in order to store the binary images one needs a large amount of memory. A more efficient way is by using the dithering matrix. The dithering matrix is a c*d integer matrix denoted as D. The entries for the matrix are integers between 0 and cd-1, which stand for the gray-levels in the dithering matrix.

For embedding

Input: The *n* covering shares constructed in Section IV, the corresponding VCS (C_0, C_1) with pixel expansion *m* and the secret image *I*.

Output: The *n* embedded shares $e_0, e_1, \ldots, e_{n-1}$.

- Step 1: Dividing the covering shares into blocks that contain $t(\ge m)$ subpixels each.
- Step 2: Choose m embedding positions in each block in the n covering shares.
- Step 3: For each black (respectively, white) pixel in I, randomly choose a share matrix $M \in C_1$ (respectively, $M \in C_0$).
- Step 4: Embed the *m* subpixels of each row of the share matrix *M* into the *m* embedding positions chosen in Step 2.

The covering share is divided into blocks with each block containing t subpixels. We choose m positions that are used to embed the secret information as the embedding positions. In order to correctly decode the secret image only by stacking the shares, the embedding positions of all the n covering shares should be the same. At this point, by stacing the embedded shares, the t-m subpixels that have not been embedded by secret subpixels are always black and the m subpixels that are embedded by the secret subpixels recover the secret image as the corresponding VCS does. Hence the secree image appears.

File Mode	e VisualCryptography Show Result Info
a 🗈	encrypt
Original	
-	This is the basic mode for the visual cryptography introduced to by Naor and Shamir in 1994. This cryptographic scheme is perfectly secure and can be encoded without any computations directly by the human visual system. It conceals a picture by generating two transparencies which look like random noise
Encrypted	Transparencies
Overlay	

Figure 4 (a) shows the input of the image

Load image Load encrypted transparencies Save current transparencies Print Exit Exit Encrypted Transparencies Encrypted Transparencies Encrypted Transparencies Encrypted Transparencies Exit Exit Exit Exit Exit Exit Exit Exit	
Save current transparency Save all transparencies Print Print Print Fetty secure and cen be encoded without any compration Exit Control of the human visual system. It controls a picture by generating two transparencies which look like random r.c.ise.	
Save all transparencies s is the basic mode for the visual cryptography introduced Vaor and Shamir in 1994. This cryptographic scheme is feetly secure and can be encoded without any computation scitty by the human visual system. It conceases a picture by generating two transparencies which look like random r.cise.	
Print Naor and Shamir in 1994. This cryptographic scheme is feetly secure and can be encoded without any computation bot betty by the human visual system. It conceals a picture by generating two transparencies which look like random ricise.	_
Exit Exit Sectly by the human visual system. It conceals a picture by generating two transparencies which look like random r.cise.	-
Exit generating two transparencies which look like random noise.	
	s
ncypled Transparencies	T
ncypted Transparencies	
ncrypted Transparencies	
incrypted Transparencies	
Overlay	

Figure 4(b) shows the Loads the image on to the screen



Figure 4(c) example of test image on to the screen

	Embe	dded	Extend	ed Vis	sual	Crypt	ograpi	ohy Schemes	×
File	e Mo	de	Visual	rypto	gra	phy	Show	w Result Info	
	Ba	sic :	2 cut of	n ≯,	en	crypt		<u>⊾</u> , 1 2 3 4 5 🔟 💬	
0			3 cut of						
	Ex	tend	led mod	les⊁					
			6	3)			scheme you can generate a various number of rancies (minimum 4), whereas always any 3 participants rode.	;
	•	ed Tr	arspar	encie	15				
0	rerlay								

Figure 4(d) selects type of mode

ile Mede VisualCryp S Et C C A Driginal	egraphy Show Result Info encrypt R. 12345 E
	With this scheme you can generate a various number of transparencies (maximum 4), whereas always any 3 participants can decode.
Encrypted Transparenc	25
	Transparency 1 of 4
Overlay	
	Desting to maps and y 1 Overlap to maps and y 1
	Overlay transparency #1
	Overlay transparency #1

Figure 4(e) shows the encrypted image loads on the screen

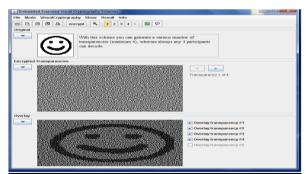


Figure 4(f) After Integration final image

4.2. Analysis Results:

The secret image used was a 25*256 color image and the cover images were also 256*256 color images. Share 1 and share 2 were 512*512 pixels each. By stacking share 1 and share 2 together the secret image peppers shows can be retrieved. The first cover image "Lena" and second cover image "Goldhill" are shown in Fig. 5 (a) and Fig. 5 (b), respectively. *Share* 1 and *Share* 2 are shown in Fig. 6 (a) and Fig. 5 (b), respectively. The reconstructed secret image is shown in Fig.6. As the analysis have revealed, scheme can successfully conceal the secret image inside the meaningful shares, and later the secret image can be recovered simply by stacking *Share* 1 and *Share* 2 together. However, checking out the analysis in detail, we found that certain areas of the recovered secret image were darker in color than their counterparts in the original secret image. The cause can be either region II or region I, depending on which one was black when *Share* 1 and *Share* 2 were stacked. As part of the analysis, we have also verified the security of the shares. Before producing block 3 and

block 4, the proposed scheme must first learn the colors of the extracted pixels from the secret image. Then the obtained colors must meet their matches in the coding table so that a suitable block can be produced.



Figure 5 shows cover image over image and secret image



Figure 6 share 1 and share 2



Figure 7 stacking of share 1 and share 2

CONCLUSION

Construction of EVCS which was realized by embedding the random shares into the meaningful covering shares, few color VC schemes produce meaningful shares, but we consider this a pretty meaningful field of research to explore. The shares of the proposed scheme are meaningful images, and the stacking of a qualified subset of shares will recover the secret image visually. We show two methods to generate the covering shares, and proved the optimality on the black ratio of the threshold covering subsets. We also proposed a method to improve the visual quality of the share images, we extend a single pixel into a 2×4 block. However, the size of the share remains the same as what happens in the 2×2 pixel expansion case. This way, a considerable part of the storage space can be saved, and more importantly, the shares do not look like random noise. Comparisons on the Analysis show that the visual quality of the share of the proposed embedded EVCS is competitive with that of many of the well-known EVCSs in the survey.

REFERENCE

- A. Shamir, "How to share a secret." Communications of the ACM 22 (1979), 612-613. 1.
- 2. G R. Blakley, "Safeguarding cryptographic keys." In "Proceedings of the National Computer Conference, 1979", American Federation of Information Processing Societies Proceedings 48 (1979), 313-317
- 3. C. Blundo, A. De Bonis, and A. De Santis, "Improved schemes forvisual cryptography," Designs, Codes and Cryptography, vol. 24, pp.255-278, 2001.
- G. Ateniese, C. Blundo, A. De Santis, and D. R. Stinson, "Visual cryptographyfor general access structures," Inf. 4. Computat., vol. 129, pp.86-106, 1996.
- 5. S. J. Shyu, S. Y. Huang, Y. K. Lee, R. Z. Wang, and K. Chen, "Sharingmultiple secrets in visual cryptography," Pattern Recognit., vol. 40, no.12, pp. 3633-3651, 2007.
- P. A. Eisen and D. R. Stinson, "Threshold visual cryptographyschemes with specified whiteness levels of 6. reconstructed pixels," Designs, Codes and Cryptography, vol. 25, pp. 15-61, 2002.
- Y. C. Hou, "Visual cryptography for color images," Pattern Recognition, Vol. 36, pp.1619-1629, 2003. 7.
- T. Katoh and H. Imai, "An extended constructions method of visual secret sharing scheme," *IEICE Trans. Fundamentals*, Vol. 179-A, No. 8, pp. 1344-1351, Aug. 1996. 8.
- 9.
- 10. Color Visual Cryptography Scheme Using Meaningful Shares. Hsien-Chu Wu1, Hao-Cheng Wang2, and Rui-Wen Yu3 Eighth International Conference on Intelligent Systems Design and Applications
- IEEE TRANSACTIONS ON INFORMATION FORENSICS AND SECURITY, VOL. 6, NO. 2, JUNE 2011 307 11. Embedded Extended Visual Cryptography Schemes Feng Liu and Chuankun Wu, Senior Member, IEEE
- Sambasiva Rao Chindam M.Tech CSE from SRKR Engineering College Bhimavaram. His interested areas include 12. Database Management Systems Computer Networks Image Processing Software Engineering and Oops through JAVA.



Ch. Priyanka pursuing M.Tech computer science engineering from SLC"s Institute of Engineering and Technology B.Tech Information Technology from Vathsalya Institute of Science & Technology. Her research areas of interest includes Data mining, Information Retrieval System, use Processing

currently focusing on Image Processing.



Prof.Thaduri VenkataRamana received the Master Degree in Computer Science and Engineering from Osmania University, Hyderabad. Pursuing Ph.D in Computer Science and Engineering from Jawaharlal Nehru Technological University, Hyderabad (JNTUH). His area of interest in research is Information Retrieval & Data mining. Presently working as a Professor &

Head, Department of Computer Science and Engineering, SLC"s Institute of Engineering and Technology, Hyderabad.



T.Somashekar B.Tech Computer science Engineering M.Tech Computer science Engineering currently he is Assoc Prof SLC"s Institute of Engineering and Technology. His areas of interest include Data mining, Software Engineering, Image Retrieval Systems.